
# Mastering Guitar Arpeggio Studies on Jazz Standards: A Comprehensive Guide

Embark on a musical journey that will transform your guitar playing and deepen your understanding of jazz harmony. Arpeggios, the foundation of countless legendary solos, serve as a gateway to unlocking the expressive possibilities of jazz improvisation.

### **Guitar Arpeggio Studies On Jazz Standards**



by Mitsutoshi Inaba





This comprehensive guide will empower you with a systematic approach to studying arpeggios on jazz standards. By dissecting iconic melodies and chord progressions, you'll cultivate a comprehensive understanding of harmonic structures and develop the dexterity to execute arpeggios with finesse.

#### **Understanding Arpeggios**

Arpeggios are simply chords played one note at a time. While they may seem like a basic concept, mastering them unlocks a wealth of musical possibilities. Each note within an arpeggio possesses a unique relationship to the chord's root, creating distinct colors and tensions. In jazz, arpeggios are not merely decorative embellishments; they form the melodic and harmonic backbone of solos and chordal voicings. By understanding the arpeggios associated with each chord, you can effortlessly navigate complex chord progressions, create melodic lines with harmonic depth, and inject your playing with an authentic jazz flair.

## **Choosing the Right Jazz Standards**

The choice of jazz standards for arpeggio studies is crucial. Select songs that feature both well-known and challenging chord progressions to broaden your harmonic vocabulary and develop the adaptability required to handle diverse musical situations.

Some recommended standards for beginners include "Autumn Leaves," "All the Things You Are," and "Fly Me to the Moon." As your proficiency grows, tackle more complex standards like "Giant Steps" and "So What" to push your limits.

## **Developing Dexterity**

Executing arpeggios smoothly and efficiently requires exceptional dexterity. Start by practicing slowly and gradually increase your speed as you gain control. Utilize a metronome to maintain a steady tempo and identify areas where you need more practice.

Focus on developing both your picking and fretting hand technique. Practice alternate picking patterns and fingerings to attain maximum fluidity and accuracy. Experiment with different arpeggio shapes and inversions to expand your vocabulary and challenge your coordination.

## **Applying Arpeggios to Improvisation**

Once you have mastered the technical aspects of arpeggio playing, it's time to incorporate them into your improvisations. Begin by practicing arpeggios over simple chord progressions, gradually increasing the complexity as you become more comfortable.

Experiment with different rhythmic variations and melodic patterns while staying within the harmonic framework of the underlying chords. Seek inspiration from legendary jazz guitarists like Wes Montgomery, Joe Pass, and George Benson to emulate their masterful use of arpeggios in improvisation.

### **Benefits of Arpeggio Studies**

Embracing arpeggio studies offers a multitude of benefits for guitarists:

- Enhanced Harmonic Understanding: Deepen your knowledge of chordal structures and the relationship between individual notes within chords.
- Increased Dexterity: Improve your fretting and picking technique, leading to greater speed, accuracy, and fluidity in your playing.
- Expanded Improvisational Vocabulary: Gain access to a vast library of melodic and harmonic ideas for improvisation, enriching your solos with depth and complexity.
- Unveiling the Secrets of Jazz Standards: Uncover the underlying harmonic intricacies of jazz standards, empowering you to play them authentically and creatively.
- Foundation for Further Musical Explorations: Arpeggio studies serve as a stepping stone to exploring other areas of music theory and

improvisation, such as scales, modes, and chord extensions.

Embarking on a journey of arpeggio studies on jazz standards is an investment in your musical growth. By systematically practicing and applying these techniques, you will unlock a deeper understanding of jazz harmony, develop exceptional dexterity, and cultivate the ability to express yourself with greater fluency and creativity through improvisation.

Remember, the path to mastery is one of consistent effort and dedication. Dive into the intricacies of jazz arpeggios, push your limits, and experience the transformative power of this essential guitar technique. May your journey be filled with musical discovery and endless possibilities.



by Mitsutoshi Inaba

Language


File size

: English

: 24865 KB


#### **Guitar Arpeggio Studies On Jazz Standards**





# **Classical Music Themes for Easy Mandolin, Volume One**

Classical Music Themes for Easy Mandolin, Volume One is a collection of 15 classical music themes arranged for easy mandolin. These themes are perfect for beginners who...



## The Heretic Tomb: Unraveling the Mysteries of a Lost Civilization

Synopsis In Simon Rose's captivating debut novel, The Heretic Tomb, readers embark on an enthralling archaeological adventure that takes them deep into the heart of a...